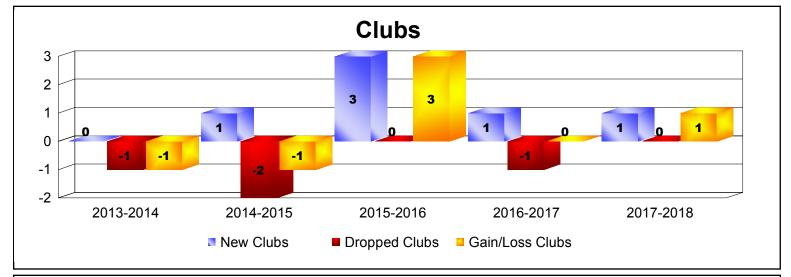
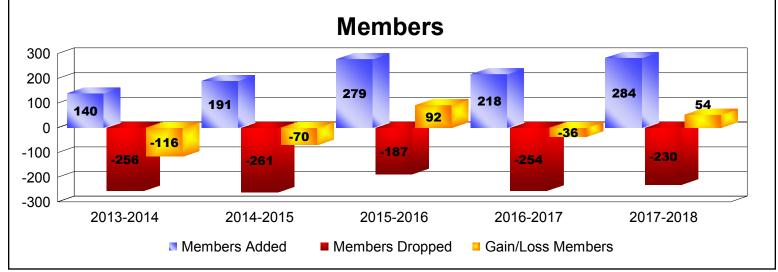
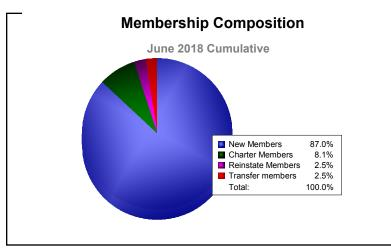
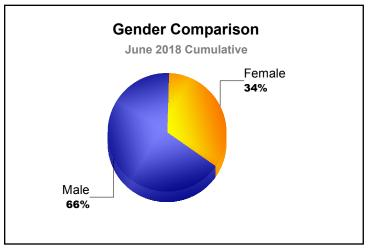
District 2 A1 As of June 2018 Cumulative

Year	New Clubs	Dropped Clubs	Gain/ Loss Clubs	New Members	Charter Members	Reinstate Members	Transfer Members	Total Member Added	Total Members Dropped	Gain/ Loss Members
2013-2014	0	-1	-1	119	7	6	8	140	-256	-116
2014-2015	1	-2	-1	123	37	20	11	191	-261	-70
2015-2016	3	0	3	177	82	12	8	279	-187	92
2016-2017	1	-1	0	185	26	1	6	218	-254	-36
2017-2018	1	0	1	247	23	7	7	284	-230	54
Average	1	-1	0	170	35	9	8	222	-238	-15









MBR0065 Page 1 of 1 8/27/2018 9:20:49AM